

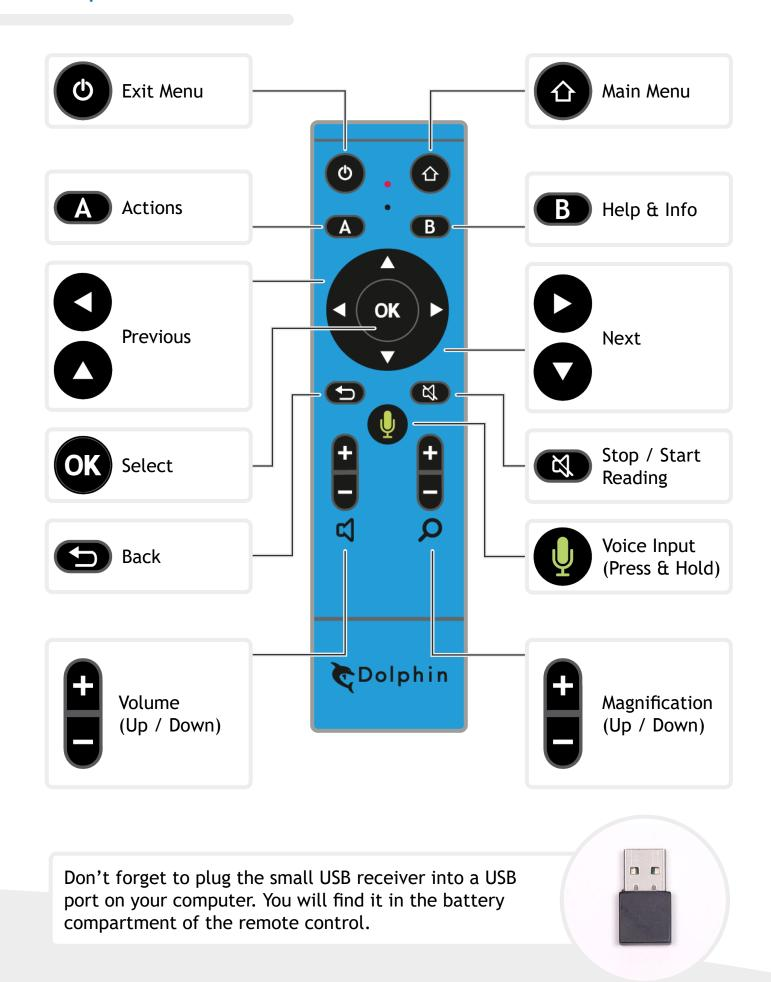




Quick Reference Guide

Get started with GuideConnect, on a keyboard, touchscreen or Dolphin remote control.

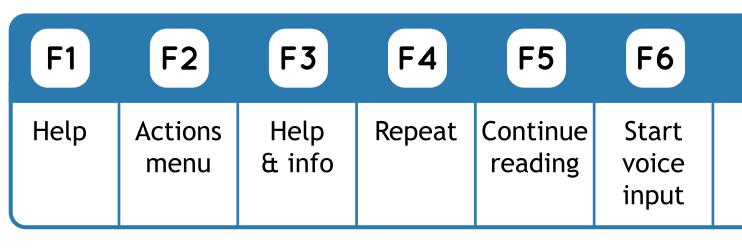
Dolphin Remote Control



Keyboard Shortcuts

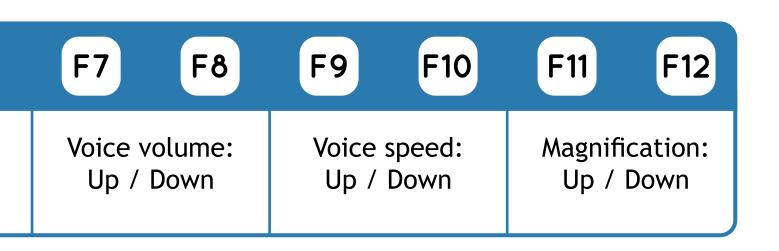
Shortcut keys for menus	
Next item	DOWN / RIGHT ARROW
Previous item	UP / LEFT ARROW
Select item	ENTER
Back to previous screen	ESCAPE
Help	F1
Actions	F2
Help & Information	F3
Read current item	F4
Start Voice Input	F6
Interrupt speech	CTRL
Shortcut keys for reading	
Next / previous line	DOWN / UP ARROW
Continuous read	F5
Pause	CTRL
Switch voice	SHIFT + F11

Popular Keyboard Shortcuts



Ctrl + 0 Voice On / Off

Shortcut keys for writing	
Next / previous	CTRL + RIGHT / LEFT ARROW
Selecting text	SHIFT + ARROWS
Copy selected text	CTRL + C
Paste text	CTRL + V
Next / previous character	RIGHT / LEFT ARROW
Shortcut keys for websites	
Next / previous item	DOWN + UP ARROW
Next / previous character	RIGHT / LEFT ARROW
Next / previous word	CTRL + RIGHT / LEFT ARROW
Turn images ON / OFF	CTRL + I
Change display mode	CTRL + T
Next heading	Н
Next edit area	E
Next link	K
Back a page	BACKSPACE



Touchscreen



Help and Support

Get Started with GuideConnect

If you're new to GuideConnect, we recommend you watch the 'Getting Started' training videos. In just a few minutes, you'll learn how to control GuideConnect on your chosen device.

Go to Tools > Training > Training Videos > Getting Started

GuideConnect Training

Choose your preferred training options.

Choose from:

- Training videos watch and learn
- Training podcasts listen and learn
- Shortcut keys list keyboard commands
- Typing tutor improve your typing skills

You can find these tutorials in GuideConnect.

Go to Tools > Training

In the UK, GuideConnect customers can take advantage of 2 hours free telephone training and UK based technical support. If you're outside the UK, ask your Dolphin dealer about the support they offer.

In-product Help

To get Help and Information when you're using GuideConnect:

- Select the 'i' button in the top right of the GuideConnect screen
- Press the F1 button on your keyboard
- Click the B button on your Dolphin remote control